

ISSN (Online): 2319 - 8753 ISSN (Print): 2347 - 6710

International Journal of Innovative Research in Science, Engineering and Technology

Volume 3, Special Issue 3, March 2014

2014 International Conference on Innovations in Engineering and Technology (ICIET'14)

On 21st & 22nd March Organized by

K.L.N. College of Engineering and Technology, Madurai, Tamil Nadu, India

Mechanical and Dry Sliding Wear Behavior OFAL 6063/Al₂o₃/Graphite Hybrid Composites

S.Jagatheesh Kumar¹, G.Santhosh², D.Nirmalkumar³, A.Saravanakumar⁴, Dr.P.Sasikumar⁵, Dr.S.Sivasankaran⁶ U.G. Scholars, , Department of Mechanical Engineering, KPR Institute of Engineering and Technology, Arasur, Coimbatore, India^{1, 2, 3}

Associate Professor, Department of Mechanical Engineering, KPR Institute of Engineering and Technology, Arasur, Coimbatore, India^{4, 5, 6}

ABSTRACT: This paper presents the wear behavior of Al6063 discontinuously reinforced with graphite and Aluminium oxide composite. Graphite is chosen because it has self-lubricating property which can reduce friction and also reduce wear. Al 6063-6% Al₂O₃ Al 6063-6% Al₂O₃-1% Gr composites were produced by stir casting method and then the samples strength and wear behavior were carried out by hardness test and pin-on-disc wear test apparatus. The obtained result showed that Al 6063-6% Al₂O₃-1% Gr hybrid composite exhibited more wear resistance when compared to Al 6063-6% Al₂O₃ monoreinforced composite. It was expected that the addition of 1 wt.% Gr particulates might pin downed the wear. In order to judge the densification behavior, the samples were multi-axially forged and the strength of the samples was compared. The results showed that the multi-axially forged samples exhibited more strength than as-casted samples due to presence of pores in as-casted condition.

Keywords: AA 6063 Al alloy; Al₂O₃-Gr; metal matrix hybrid composite; pin- on- disc wear test.

I. INTRODUCTION

In recent times, there has been a great upsurge in using aluminium based materials for various applications, especially in automotive industry, due to their enhanced properties such as elastic modulus, hardness, flexural strength combined with significant weight savings [1]. However, their applications are restricted because of their poor wear resistance under dry lubricating conditions [2]. To improve the wear resistance of aluminium alloy, reinforced with ceramic particles have been received extensive attentions due to their superior mechanical properties [3]. There are many investigations were interested in the tribological

properties of the MMCs among the researches. The tribological parameters that control friction and wear properties can be classified into two types, namely extrinsic factors and intrinsic factors [4]. Among all these factors effect on applied load, volume fraction of reinforcement on friction and wear properties have been investigated by many researchers. In most cases, hard ceramic particulates such as Zirconia, alumina (Al₂O₃) and silicon carbide (SiC) have been introduced into aluminium-based matrix in order to increase the strength, stiffness, wear resistance, corrosion resistance, and elevated temperature resistance. Among reinforcements, Al₂O₃is chemically compatible with aluminium (Al) and forms an adequate bond with the matrix without developing inter-metallic phase [5].

However the additions of brittle reinforcement are sensitive to cracking during severe wear conditions. Other problem associated with ceramic reinforcements is their tendency to remove from the matrix. Under these conditions, fragment of reinforcement can act as a third body that increases the aggressiveness [6].

Traditionally, the self-lubricating materials are more desired because they avoid the periodic application of external lubrication. And also it helps to allow the element work at a higher temperature. Graphite is one of the most frequently used solid lubricants and its application as reinforcement in aluminium matrix composites [7]. The combination of hard ceramic particles, such as Al_2O_3 ones, with self-lubricating reinforcements, such as graphite particle, to produce a hybrid reinforcement system combines to improve the wear resistance of aluminum alloy [8]. Akhlaghi [9] reported that during dry sliding, the metal/Gr composites, a continuous layer of solid lubricant forms on the tribo surface [9]. This lubricating film is formed as a result of shearing Gr particles located immediately below the

sliding surface of the composite. This Gr rich lubricant film helps to reduce the magnitude of shear stress transferred to the material underneath the contact area, alleviates the plastic deformation in the subsurface region, prevents a metal-to-metal contact. The limitation with the aluminium graphite composite is in using graphite as a solid lubricant whose introduction results in the loss of strength of the composite.

Kok and Ozdin [10] investigated the effect of Al2O3 particle content and size on the wear behavior of Al2O3 particle reinforced 2024 aluminium alloy composites fabricated by vortex method. Surappa et al. [11] have studied the influence of 5 vol.% Al_2O_3 particles addition on the wear resistance of hyper eutectic Al–Si alloys.]. In the liquid casting technique, the particulates are mechanically welldistributed over the liquid metal before casting and solidification . These methods are typically cost effective.

The main objective of the present work is to study the dry sliding wear behavior of Al 6063-6% Al_2O_3 -1% Gr hybrid composite using Pin-on-disc apparatus.

II. EXPERIMENTAL PROCEDURE

Table 1. Nominal chemical composition of Al 6063 by weight percentage

Mg	Si	Mn	Fe	Cu	Zn	Ti	Cr	Al
0.4	0.4	0.0	0.2	0.01	0.00	0.00	0.00	98.
3	3	2	7	5	24	8	5	4



Fig.1 Photography of Stir casting Setup 2.1 Manufacturing of composites

The Al 6063-6% Al_2O_3 hybrid composite and Al 6063-6% Al_2O_3 -1% Gr mono reinforced composite were fabricated by stir casting. The chemical composition of Al 6063 is given in Table 1. The reinforcing material selected was Al_2O_3 of particle size of 20 μ m and Graphite used as second phase reinforcement with its fixed weightof 1%.

Table 2 Properties of reinforcement[21]

Reinforcement	Hardness	Grain size (µm)	Density (g/cc)
Al ₂ O ₃	77-93	20	3.9-4.1
Gr	7-11	75-80	2.09-2.23

Stir casting of MMCs involves producing a melt of the selected matrix material, followed by introducing reinforcement material into the melt, obtaining a suitable dispersion through stirring. Al alloy was melted at 800° C in a Graphite crucible in an induction type electric resistance furnace. Before that preheating of the reinforcements were carried out because if any moisture content is present in reinforcements may cause adverse effects in process. Both Gr and Al_2O_3 are kept in smaller crucible and heated by pre-heating furnace for 25-30 minutes at $400\text{-}450^{\circ}$ C. The Stir casting setup used is shown in Fig 1.

After completion of melting and degassing of the alloy by Hexa-Chloroethane (CCl₆),stirrer was introduced into the molten Al alloy and stirring was started. The stirrer was rotated at 465 rpm for 20min. The depth of immersion of the stirrer was maintained at about two thirds the depth of the molten metal. During stirring, the mixture of preheated reinforcement particles Gr and Al_2O_3 was added inside the molten metal and then the vortex was formed due to stirring. After stirring, the crucible with the composite alloy was taken out from the furnace and tilted to pour it into the preheated permanent steel mould and allowed to cool in atmospheric air. After cooling, the solidified composite material is taken out from the mould. By this method various composition of samples were manufactured.

2.2Hardnesstest

In order to test the mechanical properties of various compositions of hybrid MMCs it should be machined according to the ASTM standards. The samples for hardness test were machined as per ASTM E18-12 standard of 10*10*10 mm cube. The hardness test was conducted using Rockwell superficial hardness tester HR(15T).

2.3 Wear test

The samples for dry sliding wear behavior were prepared as per ASTM G99-G59 standard using electric discharge machining. Dry sliding wear experiments were conducted using a computer aided pin-on-disc wear testing machine at constant sliding velocity (V = 2.932 ms⁻¹) and constant load on the pin was 20 N while the sliding distance of 1172 m was maintained. Thewear tests were conducted at room temperature in accordance with ASTM G99-G59 standard (diameter of the pin was 12 mm and 20 mm in length). During wear testing, height loss experiencedby the pin specimen was measured in microns. Wear loss (mm³/m)was calculated using the formula.

Wear rate, $W = m/\rho D$, in mm^3/m m=mass loss, in g D=Sliding distance, in m ρ = density, g/mm^3 Coefficient of Friction, μ =Frictional Force/ Applied Load

The schematic diagram of pin-on-disc wear test apparatus is shown in Fig 2. Further the photograph of wear test samples after electrical discharge machining and experimental set-up are shown in Fig.3 and Fig 4 respectively.

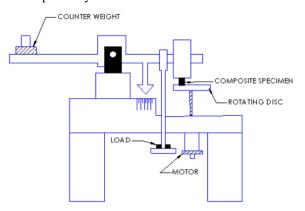


Fig.2 Setup of pin-on-disc wear test apparatus




Fig.3Photography of wear test sample



Fig.4Photography of pin on disc wear test apparatus

2.4 Multi Axial Forging

Multiaxial forging is a forging process in which the specimen is rotated by 90 degrees after each forging pass. Fig.5 shows the arrangement before and after the first pass, and before the second pass. It can be clearly seen that the shape of the specimen changes as a barrel. The rate of plastic deformation is very high, so it is a dynamic deformation process. Here the samples were subjected to three cycles of forging. The Fig.6 shows the multi axial forging process using the D3 steel die in universal testing machine (UTM).

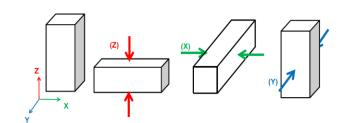


Fig.5 Process of multi-axial forging



Fig. 6 Photography of multi-axial forging using Universal Testing Machine

III. RESULTS AND DISCUSSION

To investigate the mechanical and tribological behavior of fabricated composites of Al 6063, Al 6063 – 6% Al_2O_3 and Al 6063 – 6% Al_2O_3 – 1% Gr, hardness test and wear teat was carried out.

3.1 Micro structure

Fig.7and 8 are the opticalmicrographs of the polished surfaces Al 6063-6 % Al₂O₃-1 % Gr hybrid composite in as cast and multi axially forged condition respectively. From the Fig. 7, it was observed that uniform distribution of reinforcement of Al₂O₃ particles were observed throughout the matrix. Further, it contains coarse grain matrix with an average matrix grain size of $70~\square$ m. The Fig. 8 clearly shows the ultrafine grain matrix with average matrix grain size of $0.75~\square$ mwere formed due to the multi axial forging. Due to the grain refinement the properties of the material increased because of absence of porosity.

MECHANICAL AND DRY SLIDING WEAR BEHAVIO
COMPOSITES




Fig.7Typical micrographs of Al 6063-6 % of Al $_2$ O $_3$ -1 % of Gr composite in as cast condition




Fig.8Typical micrographs of Al 6063-6 % of Al₂O₃-1 % of Gr composite in multi axially forged condition

3.2 SEM analysis

Since the addition of reinforcements was done at the higher temperature, there is chance for disintegration of reinforcement particles. During the casting process the graphite and alumina particles may be removed as slag during the pouring of molten material in to the die. So it is necessary to show the presence of reinforcements in the matrix material. And also in order to find the distribution of reinforcement materials in the matrix SEM analysis was carried out. The Fig.9 clearly shows the uniform distribution of Al₂O₃ and Gr throughout the matrix. It is expected to possess better mechanical properties due to uniform distribution of reinforcement.




Fig.9 SEM Photograph for 6% of Al₂O₃ and 1 % of Gr (As cast condition)

3.3 Hardness studies

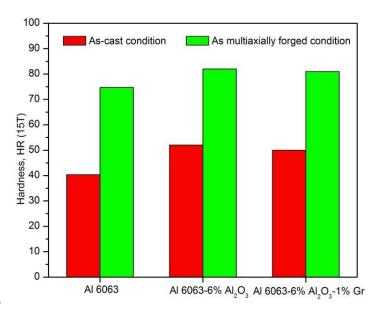


Fig.10 Comparison of hardness (As casted condition and forged condition)

Hardness of different samples was carried out and results are shown in Fig.8. It is observed that the Al 6063-6% of Al_2O_3 having higher hardness than other two samples due to addition of hard reinforcement. The decrease hardness with addition of 1% of Gr in the composite is also shown in Fig.10.Compared to cast condition the multi axially forged samples possess higher hardness. This is due to grain refinement engendered during multi-axial forging and hence the mechanical properties was increased.

The SEM photograph (Fig.9) reveals the reason for improved strength of 6% composite i.e. uniform distribution of reinforcement. In order to further removal of porosities and improvisation of strength, multi axial forging was done on the optimal composition alone in order to study the effects of the forging.

3.4 Tribological studies

The variation in the measured wear rate and coefficient of friction with addition of Al_2O_3 and Gr in the composites under dry sliding condition is shown Fig 9 and 10 respectively. The tribological property for the present investigation is shown in Table 3.

Table 3 Tribology properties obtained using pin on disc wear test

Wear Properties	Al 6063	AA6063- 6%Al ₂ O ₃ - 0 wt % Gr	AA6063- 6%Al ₂ O ₃ - 1 wt. % Gr
Wear rate(mm ³ /m)	0.00596	0.00481	0.00412
Wear resistance (m/mm ³)	167.78	207.9	242.72
Coefficient of friction (µ)	0.35	0.32	0.28

From the Fig.11 it can be seen that Al 6063 having higher wear rate than other samples due to soft ductile phase. It was clear if adding reinforcement means the wear rate of composites decreases as the reinforcement acting load bearing element. The dry sliding wear of composite decreased when addition graphite content in Al 6063 with 6% wt. of Al_2O_3 . From the SEM analysis Fig.9it can be seen that the graphite particles are well distributed within the Al 6063 with 6% of Al_2O_3 and noagglomeration of the graphite & reinforcement particles could be seen in the matrix.

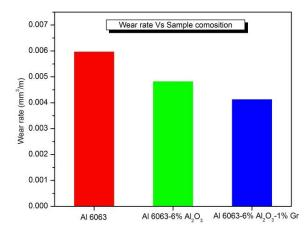


Fig.11 Wear rate of the composite as a function of weight percentage of reinforcement

It could be seen that the graphite particles were distributed within the base alloy. These results are consistent with the trends reported by some investigators

(Mustafa, 1994)who found that Al/Gr composites containing small amounts of graphite (2–5 wt. %) posses superior wear properties over the base alloy, whereas at higher graphite addition levels a complete reversal in the wear behavior was observed.

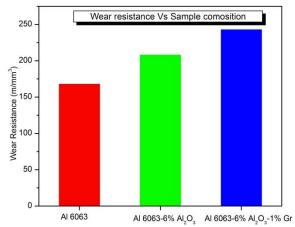


Fig.12 Wear resistance of the composite as a function of weight percentage of Graphite

From the above experimental results it was concluded that this dropping of the wear rate for a certain amount due to the beneficial effect of the graphite addition. Also reducing the wear of the composites due to formation of a thin lubricating graphite rich film on the tribosurface. These conflicting results on the dry wear characteristics of Al/Gr composites might be caused by this fact that the efficiency of solid lubrication by graphite in Al/Gr composites.

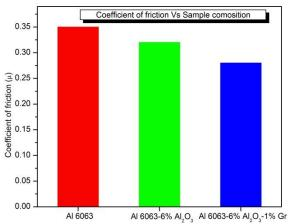


Fig. 13 Coefficient of friction as a function of wt. % of Graphite

From the Fig.13, the friction coefficients starts at 0.35 for the base alloy and decreases with the value of about 0.28 for composites containing 1wt. % graphite. The reason for this reduction in coefficient of friction could also be attributed to the presence of the smeared graphite layer at the sliding surface of the wear sample which acted as a solid lubricant.

Copyright to IJIRSET www.ijirset.com 1226





Fig.14Optical micrographs of the worn surface of disc mated withAl 6063-6 % of Al₂O₃-0 % of Gr composites

Fig.14Shows optical micrographs of wear surface of Al 6063-6 % of Al₂O₃-0 % ofGr composites.

The micrographs shows the numerous long grooves and craters on worn surfaces. From the Fig.15 it is clear that, the of Gr particle helps to form a tribo layer on the contact surface. Due to the formation of tribosurface it will reduce the abrasive grooves. Also the frictional heating during the wear contributed to the oxidation of the finer debris more easily than the coarser ones. The oxide layer prevented metal to metal contact. This might be the reason why the alloy as well as the composite showed a different wear rate depending upon the level of oxide layer formation during the test. The micro grooves of the material were one of the interesting scenarios observed at room temperature. This lubricant film prevents direct contact of the two surfaces. During wear, the base alloy surface was subjected to severe plastic deformation and abrasive the amount of graphite addition increases, more graphite is released to the wear surface

Fig.15Optical micrographs of the worn surface of disc mated with Al 6063-6 % of Al₂O₃-1 % of Gr composites



during the wear process. This film was expected to form as a result of shearing of graphite particles located immediately below the contact surface. This may be attributed to variations in the area covered by smeared graphite during sliding. The decreased coefficient of friction in Al/Gr composites was occurred due to addition of graphite particles.

IV. CONCLUSION

Based on the hardness and wear tests conducted on the Al 6063 alloy by addition of Al₂O₃and Graphite the following conclusions were made:

- There was a steady increase in hardness of Al 6063 alloy with increase in the percentage of Al₂O₃ in the mixtureup to 6% due to dispersion strengthening of Al₂O₂
- The SEM analysis for Al 6063-6% of Al₂O₃-1% of Gr composite clearly shows the uniform distribution of reinforcement throughout the matrix.
- The hardness values of Al 6063 alloy increases when the alloy was multi axially forged due to grain refinement
- The addition of Graphite to the Al 6063 alloy with Al₂O₃ reduces the wear rate of the alloy there by increasing the wear resistance due to the self lubricating properties of Graphite
- The reason for this reduction in coefficient of friction due to the addition of graphite to the Al 6063 alloys could also be attributed to the presence of the smeared graphite layer at the sliding surface of the wear sample which acts as a solid lubricant. This lubricant film prevents direct contact of the two surfaces.

ACKNOWLEDGMENTS

The authors express their gratitude towards the management of K P R Institute of Engineering, Coimbatore, for their support and encouragement duringthe research studies.

REFERENCES

- [1]. A.K. Mondal, S. Kumar, Dry sliding wear behaviour of magnesium alloy based hybridcomposites in the longitudinal direction, Wear 267 (2009) 458–466
- [2]. G.B. Veeresh Kumar, C.S.P. Rao, N. Selvaraj, Studies on mechanical and dry sliding wear of Al6061–SiC composites, Composites: Part B 43 (2012) 1185–1191.
- [3]. A. Daoud __, M.T.AbouEl-khair, Wear and friction behavior of sand cast brake rotor made of A359-20 vol% SiC particle composites sliding against automobile friction material, Tribology International 43 (2010) 544–553.
- [4]. Du Jun, Liu Yao-hui , Yu Si-rong , Li Wen-fang, Dry sliding friction and wear properties of Al2O3 and carbon short fibres reinforced Al–12Si alloy hybrid composites, Wear -257 (2004), pp 930–940
- [5]. K. Umanath, K. Palanikumar, S.T. Selvamani, Analysis of dry sliding wear behaviour of Al6061/SiC/Al2O3 hybrid metal matrix composites, Composites: Part B 53 (2013) 159–168.
- [6]. A. Ure na, J. Rams, M. Campo, M. Sánchez, Effect of reinforcement coatings on the dry sliding wear behavior of aluminium/SiC particles/carbon fibres hybrid composites, Wear 266 (2009) 1128–1136.
- [7]. K. Naplocha, K. Granat, Dry sliding wear of Al/Saffil/C hybrid metal matrix composites, Wear 265 (2008) 1734–1740.

MECHANICAL AND DRY SLIDING WEAR BEHAVIOR OFAI 6063/Al $_2\mathrm{O}_3$ /GRAPHITE HYBRID COMPOSITES

- [8]. Liu Y, Rohatgi PK, Ray S. Tribologicalcharacteristics of aluminum-50 VolPctgraphite composite. Metall Trans A 1993;24
- [9]. F. Akhlaghi*, A. Zare-Bidaki, Influence of graphite content on the dry sliding and oil impregnated sliding wear behavior of Al 2024–graphite composites produced by in situ powder metallurgy method, Wear 266 (2009) 37–45.
- [10].Kok M, Ozdin K. Wear resistance of aluminum alloy and its composites reinforced by Al_2O_3 particles. J Mater Process Technol 2007;183:301–9.
- [11] Surappa MK, Prasad SV, Rohatgi PK. Wear and abrasion of cast Al-alumina particle composites. Wear 1982;77:295–302.