

(An ISO 3297: 2007 Certified Organization) Vol. 5, Issue 4, April 2016

# Effect of Integrated Nutrient Management on Population of Biofertilizers in Rhizosphere of Okra (*Abelmoschus esculentus* (L.) Moench)

Anisa N. A.<sup>1</sup>, Baby Lissy Markose<sup>2</sup> and Surendra Gopal K.<sup>3</sup>

P.G. Student, Department of Olericulture, College of Horticulture, Kerala Agricultural University, Vellanikkara,

Thrissur, Kerala, India<sup>1</sup>

Professor (Horticulture), Directorate of Research, Kerala Agricultural University, Vellanikkara, Thrissur, Kerala, India<sup>2</sup>

Associate Professor, Department of Agricultural Microbiology, College of Horticulture, Vellanikkara, Thrissur, Kerala,

India<sup>3</sup>

**ABSTRACT**: A field experiment was conducted to study the effect of biofertilizers on rhizosphere microbial population of okra (*Abelmoschus esculentus* (L.) Moench). Biofertilizer application along with FYM had a positive influence on the inoculated microbes. Application of *Azospirillum*, Arbuscular Mycorrhizal Fungi (AMF) and *Frateuria* along with double dose of FYM recorded higher population of the inoculated microbes

KEYWORDS: Okra, Azospirillum, Arbuscular Mycorrhizal Fungi, Frateuria,, FYM

### I. INTRODUCTION

Soil is one of the most precious natural resource as it integrates all part of the ecosystem. It supports plant life and thereby all living beings on this earth. It is not just a growing medium; rather it is a living dynamic and ever so a changing environment. The life or soul of soil is the millions of microorganisms that inhabit the soil. The fertility of soil not only depends on the physicochemical properties of the soil but also on the qualitative and quantitative nature of these microorganisms. These microbial communities alter the physicochemical properties of the soil by their metabolic activities and makes it favourable for plant growth. But, unfortunately the excessive and indiscriminate use of chemicals have disturbed the natural balance of the soil by destroying these beneficial microorganisms that maintains soil health and quality. The only way to replenish the soil is by extraneous application of beneficial microorganisms. The use of biofertilizers gains importance in this context.

### II. RELATED WORK

Biofertilizers are carrier based preparations containing live or latent cells of efficient strains of beneficial microorganisms in a viable state which when applied on to seed, soil or root augment the extent of availability of nutrients in a form which can be easily assimilated by the plants (Rao, 1995). They play an important role in various chemical transformations in soil and thus influence the availability of major nutrients like N, P and K to plants (Chaurasia, 2008). They influence total soil microflaura, soil enzyme activity and in turn soil health (Dar *et al.*, 2010) Significant improvement in growth, yield and quality of vegetables with respect to biofertilizer application have been reported in various crops.

*Azospirillum* is an associative symbiotic, microaerophilic, nitrogen fixing bacteria with high potential for nitrogen fixation. It fixes about 20-25 kg/ha of nitrogen under ideal conditions and thereby effecting a reduction of 25% nitrogenous fertilizers. The production of phytohormones like gibberellins, cytokinins (Parvatham *et al.*, 1989) and more specifically the auxins (IAA) have been recognised as an important factor in plant growth promoting ability of



(An ISO 3297: 2007 Certified Organization)

### Vol. 5, Issue 4, April 2016

Azospirillum (Dobbeleare *et al.*, 1999). It has the ability for better root induction. As a result, plants are capable of absorbing more and more available nutrients from soil which results in better establishment of plant and its subsequent growth (Govindan and Purushothaman, 1989).

Arbuscular Mycorrhizal Fungi (AMF) are obligate symbiotic fungi associated with agricultural crops which improves the uptake of available phosphorus. AMF with their extramatrical hyphae increases absorption of relatively immobile elements in soil such as P, Cu, Zn (Haymann and Mosse, 1971), N, K, Ca, Mg and Fe (Linderman, 1992). In addition, mycorrhizal plants have shown greater tolerance to toxic heavy metals, drought (Sieverding, 1983), high soil temperature, saline conditions, adverse pH, transplantation shocks and root pathogens especially nematodes and pathogenic soil fungi than non-mycorrhizal plants (Jalali and Tareja, 1980). They produce growth hormones, improve rhizosphere conditions and alter host physiological and biochemical properties. They also synergistically interact with other beneficial microorganisms (Azcon, 1989) and improves soil aggregation (Singh *et al.*, 2010).

*Frateuria aurantia* is a gram negative, motile, rod shaped bacterium which belongs to Pseudomonaceae family. It was recently isolated from acidic soils (Curtis *et al.*, 2002) and showed exponential growth under very diverse growth conditions including wide temperature ( $10-36^{\circ}C$ ) and pH range (3.5-11) (Joyeux *et al.*, 2004; Murugesan, 2008). It mobilizes elementary or mixture of potassium or solubilize the fixed form of potassium into easily absorbable simpler form. It can mobilize K in all types of soil especially in low K content soils. By using *Frateuria*, about 50-60 per cent of potash fertilizers could be reduced (Chandra *et al.*, 2005).

#### III. METHODOLOGY

A field experiment was conducted at the Department of Olericulture, College of Horticulture, Kerala Agricultural University, Thrissur to determine the effect of biofertilizers viz., Azospirillum, Arbuscular Mycorrhizal Fungi and Frateuria on the microbial population of inoculated microbes in the rhizosphere of okra cv. Arka Anamika. The soil of the experimental site was a well-drained laterite loam soil and was acidic in reaction with pH 4.13, EC 0.053 dSm<sup>-1</sup>, available nitrogen 115.66 kg/ha, available phosphorus 36.59 kg/ha, available potassium 63.16 kg/ha and organic carbon 0.41%. The experiment was laid out in randomised block design with 13 treatments and 3 replications. The plot size adopted was 3.6 x 3.6 m with a spacing of 60 x 45 cm. The manures and fertilizers were given as per Package of Practices recommendation of Kerala Agricultural University i.e. FYM @ 12 t ha<sup>-1</sup> and N: P<sub>2</sub>O<sub>5</sub>: K<sub>2</sub>O @ 50:8:25 kg ha<sup>-1</sup>. The thirteen treatments were T<sub>1</sub> - FYM + Azospirillum, T<sub>2</sub> - FYM + AMF, T<sub>3</sub> - FYM + Frateuria, T<sub>4</sub> - FYM + Azospirillum + AMF, T<sub>5</sub> - FYM + Azospirillum + Frateuria, T<sub>6</sub> - FYM + AMF + Frateuria, T<sub>7</sub> - FYM + Azospirillum + AMF + Frateuria, T<sub>8</sub> - FYM (double dose) + Azospirillum + AMF+ Frateuria, T<sub>9</sub> - FYM (as per POP) + ½ (NPK) + Azospirillum + AMF + Frateuria, T<sub>10</sub> - FYM (as per POP) + 3/4 (NPK) + Azospirillum + AMF + Frateuria, T<sub>11</sub> - POP + Azospirillum + AMF + Frateuria, T<sub>12</sub> - Azospirillum + AMF + Frateuria and T<sub>13</sub> - Manures and fertilizers as per POP recommendation (control). All the biofertilzers were applied as soil application @ 2 kg ha<sup>-1</sup> along with FYM @ 12 t ha<sup>-1</sup> Enumeration of Azospirillum, AMF and Frateuria in the rhizosphere were carried out before treatment application and at final harvest. Serial dilution and plate count technique (Johnson and Curl, 1972) was used for enumeration of Azospirillum and Frateuria in rhizosphere soil. Modified Okon's media was used for Azospirillum (Lakshmikumari et al., 1980) and Glucose-Yeast extract-CaCO<sub>3</sub> Agar was used for *Frateuria* (Lisdiyanti et al., 2003). The total spore count of AMF from rhizosphere soil were counted by wet sieving and decanting method (Gerdeman and Nicolson, 1963).

#### IV. EXPERIMENTAL RESULTS

The initial count of *Azospirillum* was 3.17 x  $10^6$  cfu/g soil. At the time of final harvest, an increase in the *Azospirillum* population was noticed in all the treatments and it showed significant differences (Table 1). After the completion of the crop, it was highest in T<sub>8</sub> (FYM (double dose) + *Azospirillum* + AMF + *Frateuria* each @ 2 kg/ha) with 45.50 x  $10^6$  cfu/g soil. It was on par with T<sub>10</sub> (FYM (as per POP) + <sup>3</sup>/<sub>4</sub> (NPK) + *Azospirillum* + AMF + *Frateuria* each @ 2 kg/ha) and T<sub>9</sub> (FYM (as per POP) + <sup>1</sup>/<sub>2</sub> (NPK) + *Azospirillum* + AMF + *Frateuria* each @ 2 kg/ha) which recorded 43 x  $10^6$  cfu/g and 40 x  $10^6$  cfu/g respectively (Fig. 1). Application of double dose of FYM might have helped soil to improve the nutrient status which helped the multiplication of *Azospirillum*.



(An ISO 3297: 2007 Certified Organization)

### Vol. 5, Issue 4, April 2016

Table 1: Effect of different treatments on population of Azospirillum, AMF and Frateuria sp. in rhizosphere soil of okra

Treatments	<i>Azospirillum</i> (x10 <sup>6</sup> cfu/g soil)	Spore count of AMF (in 10 g soil)	<i>Frateuria</i> (x10 <sup>6</sup> cfu/g soil)
T <sub>1</sub>	14.50 (3.85 <sup>b</sup> )	17.50 <sup>a</sup>	9.00 (3.08 <sup>bc</sup> )
T <sub>2</sub>	9.00 (3.06 <sup>b</sup> )	23.50 <sup>a</sup>	8.00 (2.69 °)
T <sub>3</sub>	9.00 (3.07 <sup>b</sup> )	14.50 <sup>a</sup>	17.50 (4.23 <sup>abc</sup> )
$T_4$	12.50 (3.58 <sup>b</sup> )	31.00 <sup>a</sup>	4.00 (2.11 °)
T <sub>5</sub>	10.00 (3.14 <sup>b</sup> )	14.50 <sup>a</sup>	37.00 (6.11 <sup>a</sup> )
T <sub>6</sub>	6.00 (2.41 <sup>b</sup> )	24.00 <sup>a</sup>	15.50 (4.00 <sup>abc</sup> )
$T_7$	15.00 (3.88 <sup>b</sup> )	18.50 <sup>a</sup>	12.00 (3.53 <sup>abc</sup> )
T <sub>8</sub>	45.50 (6.72 <sup>a</sup> )	30.50 <sup>a</sup>	32.00 (5.67 <sup>ab</sup> )
T <sub>9</sub>	40.00 (6.36 <sup>a</sup> )	27.50 <sup>a</sup>	15.50 (3.84 <sup>abc</sup> )
T <sub>10</sub>	43.00 (6.59 <sup>a</sup> )	28.00 <sup>a</sup>	10.00 (3.21 <sup>bc</sup> )
T <sub>11</sub>	12.00 (3.52 <sup>b</sup> )	26.50 <sup>a</sup>	14.50 (3.28 <sup>bc</sup> )
T <sub>12</sub>	10.50 (3.27 <sup>b</sup> )	26.00 <sup>a</sup>	9.50 (3.07 <sup>bc</sup> )
T <sub>13</sub>	4.50 (2.21 <sup>b</sup> )	20.00 <sup>a</sup>	5.00 (2.15 °)
Initial value	3.17	3.00	4.5

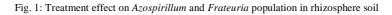
The table shows the initial and final population of applied biofertilizers in the rhizosphere of okra. Treatment means having similar alphabets in superscript do not differ significantly. Values given in parenthesis are square root transformed values. It can be noted that all the treatments showed an increase in the population of biofertilizers. The count of *Frateuria* showed significant differences and it increased from the initial population of 4.5 x 10<sup>6</sup> cfu/g to 37 x 10<sup>6</sup> cfu/g in T<sub>5</sub> (FYM + *Azospirillum* + *Frateuria* each @ 2 kg/ha) which recorded the maximum population (Table 1). It was followed by T<sub>8</sub> (FYM (double dose) + *Azospirillum* + *AMF* + *Frateuria* each @ 2 kg/ha) (32 x 10<sup>6</sup>)

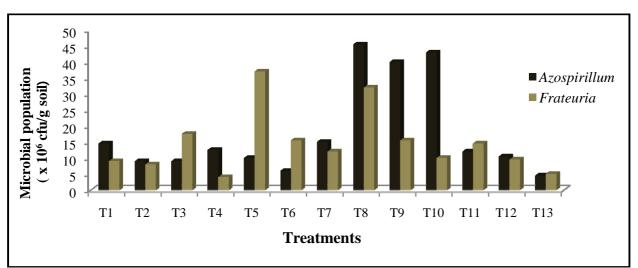
(Table 1). It was followed by  $T_8$  (FYM (double dose) + *Azospirillum* + AMF + *Frateuria* each @ 2 kg/ha) (32 x 10° cfu/g) (Fig. 1). Conjoint application of FYM, inorganic fertilizers and biofertilizers might have acted complementary and supplementary to each other and resulted in adequate and slow, but steady supply of nutrients which ultimately helped in better microbial population at the end of the experiment.



(An ISO 3297: 2007 Certified Organization)

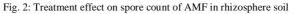
### Vol. 5, Issue 4, April 2016





It can be clearly noted from Fig. 1. that the *Azosprillum* population was maximum in  $T_8$  where all the biofertilizers were applied @ 2 kg/ha along with double dose of FYM. The *Frateuria* population showed highest value in  $T_5$  where *Azosprillum* and *Frateuria* were applied @ 2 kg/ha along with FYM.

All the treatments enhanced the spore count of AMF from the initial values of 3 spores/10 g soil eventhough, there was no significant difference between treatments (Table 1). After the harvest of crop,  $T_4$  (FYM + *Azospirillum* + AMF each @ 2 kg/ha) recorded the highest spore count of 31 spores/10 g soil (Fig. 2). It was followed by  $T_8$  (FYM (double dose) + *Azospirillum* + AMF + *Frateuria* each @ 2 kg/ha) which recorded 30.50 spores /10 g soil



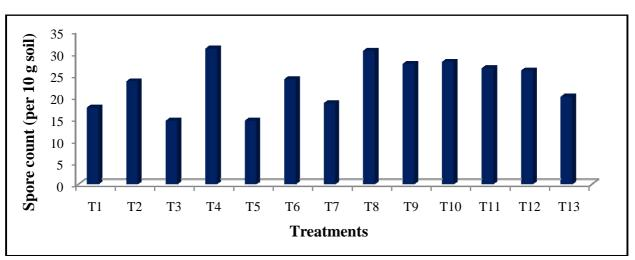


Fig 2. shows the number of spores of AMF in 10 g of rhizosphere soil. Irrespective of the treatments, the spore count shows an increase from the initial value with the highest in  $T_4$  where *Azospirillum* and AMF were applied @ 2 kg/ha along with FYM.



(An ISO 3297: 2007 Certified Organization)

#### Vol. 5, Issue 4, April 2016

#### V. CONCLUSION

The microbial population increased when compared to the initial population. FYM might have provided mutrients for better establishment of inoculated microorganism along with accumulation of excess humus content (Hayworth *et al.*, 1996). It may be observed that treatments with FYM, inorganic fertilizers and the three biofertilizers recorded higher microbial count. As a cost effective supplement to chemical fertilizers, biofertilizers, could help to economize on the high investment needed for fertilizer use (Pandey and Kumar, 2002). When these microorganisms flourish in soil, they produce growth promoting substances and vitamins and help to maintain soil fertility and suppress the incidence of pathogen and control diseases (Bagyaraj, 2003). These non conventional sources of nutrients are gaining immense importance these days as they improve long term sustainability of soil.

#### REFERENCES

- [1] Rao N. S. S., "Biofertilizers in Agriculture and Forestry (3<sup>rd</sup> Ed.)", Oxford and IBH Publishing, New Delhi, 242p, 1995.
- [2] Chaurasia S. N. S., Singh A. K., Singh K. P., Rai A. J., Singh C. P. N., and Rai M., "Effect of integrated nutrient management on yield and quality of cauliflower (*Brassica oleraceae* var. *botrytis*) variety Pusa Snowball K-1", Vegetable Science, Vol.35(1), pp.41-44, 2008.
- [3] Dar R.A., Gupta A.K., and Samnotra R.K., "Effect of integrated nutrient management on seed yield contributing parameters of okra",
- Asian Journal of Horticulture, Vol.4(2), pp.263-266, 2010
  [4] Parvatham A., Vijayan K. P., and Nazar A., "Effect of *Azospirillum* on growth and nutrient uptake of Pusa Sawani bhindi (*Abelmoschus*)
- esculentus (L.) Moench)", South Indian Horticulture, Vol.37(4), pp.227-229, 1989
  [5] Dobbeleare S., Croonenhorghs A., Thys A., Broek A. V., and Vanderleyden J., "Phytostimulatory effect of Azospirillum brasilense wild
- [5] Dobbeleare S., Croonennorgins A., Thys A., Broek A. V., and Vanderleyden J., Phytosumulatory effect of *Azospirilium brasilense* wild type and mutant strains altered in IAA production on wheat", Plant and Soil, Vol.21, pp.155-164, 1999.
- [6] Govindan M., and Purushothaman D., "Production of phytohormones by the nitrogen fixing bacteria *Azospirillum*", Agricultural Research Journal of Kerala, Vol.22, p.133, 1989.
- [7] Haymann D. S., and Mosse B., "Plant growth responses to VAM III, Increased uptake of labile P from soil", New Phytology, Vol.71, pp.41-47, 1971.
- [8] Linderman R. G., "Vesicular Arbuscular mycorrhizal and soil microbial interaction. In: Mycorrhizae in Sustainable Agriculture", Madison, USA, pp. 45-70, 1992.
- [9] Sieverding E., "Influence of soil water regime on VA Mycorrhiza III. Effect of soil temperature and water utilisation of *Eupatorium odoratum* L", Journal of Agronomy and Crop Science, Vol.152, pp.56-57, 1983.
- [10] Jalali S. L., and Tareja M. L., "Development of VAM in plants in relation to phosphate uptake", Haryana Agricultural University Journal of Research, Vol.10(3), pp.352-357, 1980.
- [11] Azcon R., "Selective interaction between free living rhizosphere bacteria and VAM fungi", Soil Biology and Biochemistry, Vol.21, pp. 639-644, 1989.
- [12] Singh S. R., Singh U., Chaubey A. K., and Bhat M. I., "Mycorrhizal fungi for sustainable agriculture: A review", Agricultural Review, Vol.31(2), pp.93-104, 2010.
- [13] Curtis P., Nakatsu C. H., and Konopka A., "Aciduric Proteobacteria isolated from pH 2.9 soil", Arch. Microbiol., Vol.178, pp. 65-70, 2002.
- [14] Joyeux C., Fouchard S., Llopiz P., and Neunlist S., "Influence of the temperature and the growth phase on the haploids and fatty acids content of *Frateuria aurantia* (DSMZ 6220)", FEMS Microbiology Ecology, Vol.47, pp.371-379, 2004.
- [15] Murugesan N. V., "Role of soil bacterium *Frateuria aurantia* in supplementing potash nutrient to brinjal (*Solanum melongena*)", Journal of Ecobiology, Vol.23(1), pp. 67-72, 2008.
- [16] Chandra K., Greep S., Ravindranath R., and Srivathsa R. S. H., "Liquid Biofertilizers", Regional Centre of Organic Farming, Bangalore, p.67, 2005.
- [17] Johnson L. F., and Curl E. A., "Methods on Research on the Ecology of Soil Borne Plant Pathogen", Burgas Publication Company, New York, p.33, 1972.
- [18] Lakshmikumari M., Lakshmi V., Nalini P. A., and Rao N. S. S., "Reactions of *Azospirillum* to certain dyes and their usefulness in enumeration of the organism", Current Science, Vol.49, pp.438-439, 1980.
- [19] Lisdiyanti P., Yamada Y., Uchimura T., and Komagata K., "Identification of *Frateuria aurantia* strains isolated from Indonesian sources", Cult. Coll., Vol.19(2), pp.81-90, 2003.
- [20] Gerdeman I. W., and Nicolson T. H., "Spores of mycorrhizal Endogone species extracted from soil by wet sieving and decanting", Trans. British Mycological Society, Vol.46, pp.235-244, 1963.
- [21] Hayworth ., Cleawer T.J., and Bran, J.M., "The effect of different manorial treatments on the yield and mineral composition of early potato", Journal of Horticultural Science Vol.41(3), pp.225-241,
- [22] Pandey V., and Kumar D., "Biofertilizers for sustainable agriculture", Agric. Today, Vol.5, pp.44-47, 2002.
- [23] Bagyaraj D. J., "Biofertilizers: Present position and future prospective", Biofertilizers Newsletter, pp.3-7, 2003.