

| e-ISSN: 2319-8753, p-ISSN: 2320-6710| <u>www.ijirset.com</u> | Impact Factor: 7.512|

||Volume 9, Issue 6, June 2020||

Credit Card Fraud Observation Using AdaBoost and Majority Voting Techniques

SriLakshmi L¹, Peddinti Janani Akanksha², Maria Asgar Banu G³, Shaik Jabeen⁴, Uppara Vijaya Lakshmi⁵, G Fayaz Hussian⁶

- U.G. Student, Department of Computer Engineering, Ravindra College of Engineering for Women, Nandikotkur Road, Kurnool, Andhra Pradesh, India¹
- U.G. Student, Department of Computer Engineering, Ravindra College of Engineering for Women, Nandikotkur Road, Kurnool, Andhra Pradesh, India²
- U.G. Student, Department of Computer Engineering, Ravindra College of Engineering for Women, Nandikotkur Road, Kurnool, Andhra Pradesh, India³
- U.G. Student, Department of Computer Engineering, Ravindra College of Engineering for Women, Nandikotkur Road, Kurnool, Andhra Pradesh, India⁴
- U.G. Student, Department of Computer Engineering, Ravindra College of Engineering for Women, Nandikotkur Road, Kurnool, Andhra Pradesh, India⁵

Assistant Professor, Department of Computer Engineering, Ravindra College of Engineering for Women, Nandikotkur Road, Kurnool, Andhra Pradesh, India⁶

ABSTRACT: Charge card extortion is a difficult issue in monetary administrations. Billions of dollars are lost because of charge card misrepresentation consistently. There is an absence of research concentrates on dissecting true Mastercard information attributable to classification issues. In this paper, AI calculations are utilized to identify charge card misrepresentation. Standard models are utilized. At that point, hybrid techniques which use AdaBoost and Majority Voting are applied. To assess the model viability, a freely accessible charge card informational collection is utilized. At that point, a true charge card informational index from a budgetary organization is investigated. Moreover, noise is added to the information tests to additionally survey the heartiness of the calculations. The exploratory outcomes decidedly demonstrate that the dominant part casting a ballot technique accomplishes great exactness rates in recognizing misrepresentation cases in charge cards.

KEYWORDS: Hybrid techniques, AdaBoost technique, Majority Voting technique, Standard models, Machine Learning algorithms.

I.INTRODUCTION

Extortion is an improper or criminal double dealing meant to bring money related or individual increase. In maintaining a strategic distance from misfortune from misrepresentation, two components can be utilized: extortion avoidance and extortion location. Extortion anticipation is a proactive strategy, where it prevents misrepresentation from occurring in any case. Then again, extortion identification is required when a false exchange is endeavored by a fraudster. Visa extortion is worried about the unlawful utilization of charge card data for buys.

Fraudsters favor the web as their personality and area are covered up. The worldwide Visa misrepresentation in 2015 came to a faltering USD \$21.84 billion.In this way, it is basic to diminish the misfortune, and a successful misrepresentation location framework to decrease or kill extortion cases is significant.

Moreover, the AdaBoost and greater part casting a ballot techniques are applied for framing half and half models.

A.EXISTING SYSTEM

A charge card misrepresentation identification framework was proposed, which comprised of a standard based channel, Dumpster–Shafer viper, exchange history database, and Bayesian student. The Dempster–Shafer hypothesis consolidated various evidential data and made an underlying conviction, which was utilized to arrange an exchange as typical, dubious, or irregular.



| e-ISSN: 2319-8753, p-ISSN: 2320-6710| <u>www.ijirset.com</u> | Impact Factor: 7.512|

||Volume 9, Issue 6, June 2020||

To improve the location of charge card misrepresentation cases, an answer was proposed. The proposed strategy multiplied the presentation, as contrasted and past outcomes.

Disadvantages:

- There is no Majority Voting technique for credit cardfraud detection.
- There is no Machine Learning Techniques in the existing system.

II.FEASIBILITY STUDY

A significant result of starter examination is the assurance that the framework demand is plausible. This is conceivable just on the off chance that it is possible inside restricted asset and time.

III.SYSTEM DESIGN AND DEVELOPMENT

Input Design:

Input Design assumes a crucial job in the existence pattern of programming advancement. So inputs should be structured viably with the goal that the blunders happening while at the same time taking care of are limited. This framework has input screens in practically all the modules.

Output Design:

The Output from the computer is required to mainly create an efficient method of communication within the company primarily among the project leader and his team members, in other words, the administrator and the clients. The output of VPN is the system which allows the project leader to manage his clients in terms of creating new clients and assigning new projects to them, maintaining a record of the project validity and providing folder level access to each client on the user side depending on the projects allotted to him. After completion of a project, a new project may be assigned to the client. User authentication procedures are maintained at the initial stages itself. A new user may be created by the administrator himself or a user can himself register as a new user but the task of assigning projects and validating a new user rests with the administrator only.

Proposed System:

In the proposed framework, an aggregate of twelve AI calculations are utilized for identifying MasterCard misrepresentation. The calculations extend from standard neural systems to profound learning models. The key commitment of this paper is the assessment of an assortment of AI models with a true MasterCard informational collection for extortion identification.

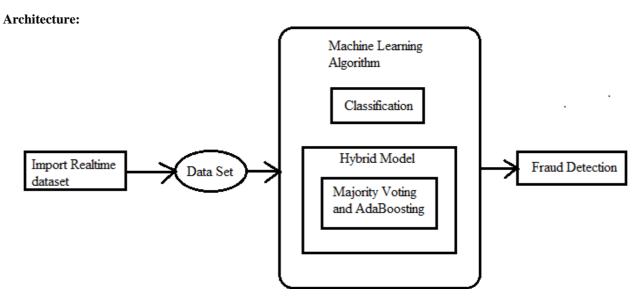


Fig 2.1:Architecture for Fraud Detection



| e-ISSN: 2319-8753, p-ISSN: 2320-6710| <u>www.ijirset.com</u> | Impact Factor: 7.512|

||Volume 9, Issue 6, June 2020||

IV.MODULES

Bank Admin

After login fruitful he can do a few activities, for example, Bank Admin's Profile ,View Users and Authorize ,View Ecommerce Website Users and Authorize, Add Bank ,View Bank Details ,View Credit Card Requests,View all Products with rank ,View every single Financial Fraud ,View every single Financial Fraud with Random Forest Tree With wrong CVV ,View every single Financial Fraud with Random Forest Tree with Expired Date Usage ,List Of all Users with Majority of Financial Fraud ,Show Product Rank In Chart ,Show Majority Voting With Wrong CVV Fraud in graph ,Show Majority Voting with Expiry date Usage in diagram.

Ecommerce User:

When Login is fruitful client will do a few activities like, Add Category, Add Products, View all Products with rank, and View all Purchased Products with absolute bill, View All Financial Frauds.

End User:

When Login is fruitful client will do a few activities like, View My Profile, Manage Bank Account, Request Credit Card, View Credit Card Details, Transfer Money to Your Credit Card Account, Search for Products by Keyword, View all PurchasedProducts with Total Bill.

Data Flow Design:

The DFD is likewise called as air pocket outline. It is a basic graphical formalism that can be utilized to speak to a framework as far as information to the framework, different preparing completed on this information, and the yield information is created by this framework.

- 1. The information stream chart (DFD) is one of the most significant displaying apparatuses. It is utilized to show the framework parts
- 2. DFD shows how the data travels through framework and how it is altered by a progression of changes.
- 3. DFD is otherwise called bubble graph. It might be utilized to speak to framework at any degree of deliberation.

V.UML DIAGRAMS

UML represents Unified Modeling Language. UML is a normalized broadly useful displaying language in the field of item situated programming designing. The standard is overseen, and was made by, the Object Management GroupThe Unified Modeling Language is a standard language for determining, Visualization, Constructing and recording the antiques of programming framework, just as for business demonstrating and other non-programming frameworks. The UML speaks to an assortment of best designing practices that have demonstrated effective in the displaying of enormous and complex frameworks

Goals:

The Primary objectives in the plan of the UML are asfollows:

- Provide clients a prepared to-utilize, expressive visual displaying Language so thatthey can create and trade significant models.
- Provide extendibility and specialization components to broaden the coreconcepts.
- Provide a proper reason for understanding the displaying language.
- Encourage the development of OO apparatuses showcase.

Use Case Diagram:

Its motivation is to introduce a graphical diagram of the usefulness gave by a framework regarding on-screen characters, their objectives (spoke to as use cases), and any conditions between those utilization cases. The fundamental reason for an utilization case graph is to show what framework capacities are performed for which entertainer.

Sequence Diagram:

A grouping outline in Unified Modeling Language (UML) is a sort of association graph that shows how procedures work with each other and in what request.



| e-ISSN: 2319-8753, p-ISSN: 2320-6710| <u>www.ijirset.com</u> | Impact Factor: 7.512|

||Volume 9, Issue 6, June 2020||

VI.IMPLEMENTATION

Standard Neural Networks To Deep Learning

The Feed-Forward Neural Network (NN) uses the back propagation algorithm for training as well. Every node captures a copy of the global model parameters on local data, and contributes periodically toward the global model using model averaging.

Forming Hybrid Models

Adaptive Boosting or AdaBoost is used in conjunction withdifferent types of algorithms to improve their performance. The outputs are combined by using a weighted sum, which represents the combined output of the boosted classifier, AdaBoost tweaks weak learners in favor of misclassifieddata samples.

Evaluate The Robustness And Reliability

To further evaluate the robustness of the machine learningalgorithms, all real-world data samples are corrupted noise, at 10%, 20% and 30%. Noise is added to all data features. The worst performance, i.e. the largest decrease inaccuracy and MCC, is from majority voting of DT+NB andNB+GBT. DS+GBT, DT+DS and DT+GBT show gradual performance degradation, but their accuracy rates are stillabove 90% even with 30% noise in the data set.

Algorithm

Machine Learning Algorithm

A total of twelve algorithms are used in this experimental study. They are used in conjunction with the AdaBoost andmajority voting methods. Naïve Bayes (NB) uses the Bayes' theorem with strong ornaïve independence assumptions for classification.

VII.RESULTS

An examination on Visa extortion location utilizing AI calculations has been presented. A freely accessible Mastercard informational collection has been utilized for assessment utilizing standard models and cross breed models utilizing Adaboost and larger part casting a ballot blend methods.

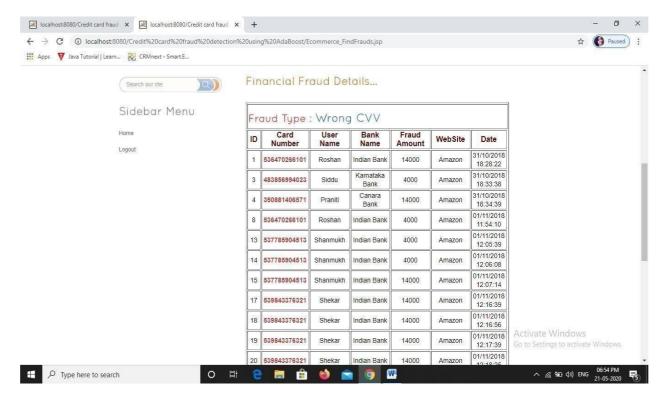


Fig 7.1: Credit Card Fraud Details of Fraud Type: Wrong CVV



| e-ISSN: 2319-8753, p-ISSN: 2320-6710| <u>www.ijirset.com</u> | Impact Factor: 7.512|

||Volume 9, Issue 6, June 2020||

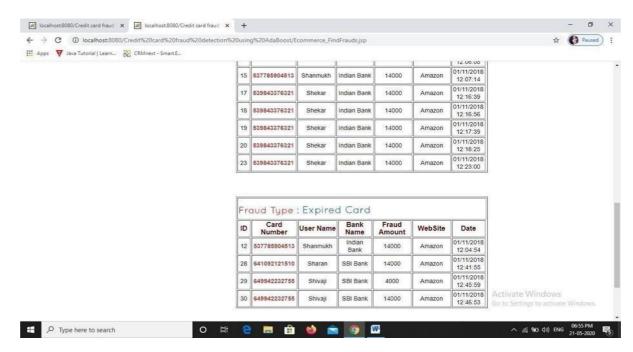


Fig 7.2: Credit Card Fraud Details of Fraud Type:Expired Card

VIII.CONCLUSION

An examination on charge card extortion location utilizing AI calculations has been introduced in this paper. Various standard models which incorporate NB, SVM, and DL have been utilized in the experimental assessment.

IX.FUTURE SCOPE

This framework is fit for giving a large portion of the fundamental highlights required to distinguish deceitful and real exchanges. As innovation transforms, it gets hard to follow the conduct and example of deceitful exchanges.

The proposed engineering is essentially intended to recognize charge card misrepresentation in online installments, and accentuation is made to give an extortion counteraction framework to check an exchange as fake or genuine.

REFERENCES

- [1]Y. Sahin, S. Bulkan, and E. Duman, "A cost-touchy choice tree approach for misrepresentation recognition," Expert Systems with Applications, vol. 40, no. 15, pp. 5916–5923, 2013.
- [2]A. O. Adewumi and A. A. Akinyelu, "A study of AI and nature-propelled based charge card extortion location procedures," International Journal of System Assurance Engineering and Management, vol. 8, pp. 937–953, 2017.
- [3]A. Srivastava, A. Kundu, S. Sural, A. Majumdar, "Mastercard misrepresentation location utilizing shrouded Markov model," IEEE Transactions on Dependable and Secure Computing, vol. 5, no. 1, pp. 37–48, 2008.
- [4]The Nilson Report (October 2016) [Online]. Accessible: https://www.nilsonreport.com/transfer/content_promo/The_Nilson_Report_10-17-2016.pdf
- [5]J. T. Quah, and M. Sriganesh, "Continuous Visa misrepresentation identification utilizing computational knowledge," Expert Systems with Applications, vol. 35, no. 4, pp. 1721–1732, 2008.
- [6]A. Srivastava, A. Kundu, S. Sural, A. Majumdar, "Charge card misrepresentation location utilizing shrouded Markov model," IEEE Transactions on Dependable and Secure Computing, vol. 5, no. 1, pp. 37–48, 2008
- [7] N. S. Halvaiee and M. K. Akbari, "A novel model for credit card fraud detection using Artificial Immune Systems," Applied Soft Computing, vol. 24, pp. 40–49, 2014.
- [8] S. Panigrahi, A. Kundu, S. Sural, and A. K. Majumdar, "Credit card fraud detection: A fusion approach using Dempster–Shafer theory and Bayesian learning," Information Fusion, vol. 10, no. 4, pp. 354–363, 2009.