

e-ISSN: 2319-8753 | p-ISSN: 2347-6710

DIA

International Journal of Innovative Research in SCIENCE | ENGINEERING | TECHNOLOGY

# INTERNATIONAL JOURNAL OF INNOVATIVE RESEARCH

IN SCIENCE | ENGINEERING | TECHNOLOGY

Volume 13, Issue 5, May 2024

INTERNATIONAL STANDARD SERIAL NUMBER INDIA

### Impact Factor: 8.423

9940 572 462

6381 907 438

🖂 ijirset@gmail.com

入 う は IJIRSET

|e-ISSN: 2319-8753, p-ISSN: 2347-6710| <u>www.ijirset.com</u> | Impact Factor: 8.423| A Monthly Peer Reviewed & Refereed Journal |

|| Volume 13, Issue 5, May 2024 ||

DOI:10.15680/IJIRSET.2024.1305303

## Seismic Analysis and Retrofitting of an Existing Multi-Storey Building

Kalyan Khanal, Prof. Dushyanth V Babu R

P.G. Student, Department of civil Engineering, Jain Global Campus, Karnataka, India

Associate Professor, Department of civil Engineering, Jain Global Campus, Karnataka, India

**ABSTRACT**: seismic analysis of an existing building is done to find out the building is safe from earthquake or not. seismic analysis is done to find out the weak and most vulnerable component and deficiencies during an earthquake. Its is done to ensure that building doesn't collapse and the risk of the death and injury to human kind is less and economic loss will be less. Seismic rehabilitation process is aim to improve seismic performances of building by increasing strength , stiffness and improving connection. So retrofit implementation can be apply to enhance the structure by increasing in strength and ductility capacity of the structures.

In this research project will give brief knowledge about the seismic analysis and retrofitting measures. A G+8 storey building is analysed for zone IV as per IS 1893(part 1):2016 by using STAADPRO 2018 software in present study.

KEYWORDS: Seismic Study, STAADPRO, Retrofitting, Strengthening

#### **I.INTRODUCTION**

Nepal is one of the most earthquake-prone countries in the world and has experienced several large or moderate earthquakes in the last 50 years. Approximately 80-90% of the country is vulnerable to earthquakes of various sizes. An earthquake is an earthquake caused by the movement (direction and magnitude) of tectonic plates. This creates horizontal forces in the structure, called seismic forces. To prevent this, the structure must be designed to withstand seismic loads. As design requirements increase due to advances in engineering knowledge, seismic deficiencies may develop in existing buildings. Therefore, existing structures must be earthquake resistant through a combination of various seismic strengthening methods to comply with current codes and regulations.

The main purpose of this study is to develop knowledge and skills in seismic design and seismic repair of existing structures and to know how to use computer software for modeling and analysis of seismic loads on the building. The purpose of this study is:

- 1. To examine the effects of seismic force on buildings and to seek information on seismic design
- 2. To evaluate the feasibility and quality of seismic assessment of buildings using retrofit measures designed for reinforcement.
- 3. using structural analysis software to model real buildings and study the seismic effect of different seismic resistance specified in codes and standards, and prepare appropriate tests according to performance. recovery process.

Types of frames	Reinforcement concrete frame	
RC Building	G+8 storey building	
Storey Height	3.048 m	
Base storey height	2.134 m	
Beam size	400mm*350mm	
Column size	550mm*500mm	
Thickness of slab	150mm	
Live load	8.64 KN/m^2	
Floor finish	2 KN/m^2	
Compressive strength of concrete	25 N/mm^2	

#### Table -1: DESCRIPTION OF THE BUILDING



|e-ISSN: 2319-8753, p-ISSN: 2347-6710| www.ijirset.com | Impact Factor: 8.423| A Monthly Peer Reviewed & Refereed Journal |

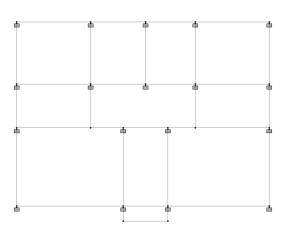
#### || Volume 13, Issue 5, May 2024 ||

#### | DOI:10.15680/IJIRSET.2024.1305303 |

Yield strength of concrete	500 N/mm^2
Seismic zone	IV
Zone factor	0.24
Sub soil factor	Medium
Importance factor	1
Response reduction factors	5
Method of analysis	Dynamic analysis methods

#### **II. MODELLING IN STAADPRO**

Seismic analysis is carried out by using STAADPRO software of 2023 with M20 grade of concrete. The 3D model of building such as plan, elevation, geometry ,shear, moment and wind load is shown below:



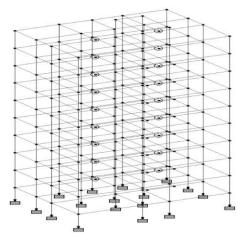


Fig.1. Top view of building

Fig.2. 3D Geometry of building




Fig.3. dead load

T

Fig.4. live load

 $\mathbf{x}_{\mathbf{x}}$ 

|e-ISSN: 2319-8753, p-ISSN: 2347-6710| <u>www.ijirset.com</u> | Impact Factor: 8.423| A Monthly Peer Reviewed & Refereed Journal |

|| Volume 13, Issue 5, May 2024 || DOI:10.15680/IJIRSET.2024.1305303

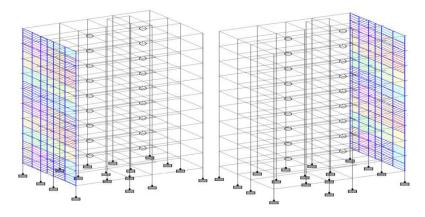
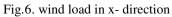


Fig.5. wind load in x+ direction




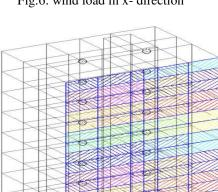


Fig.7. wind load in z+ direction



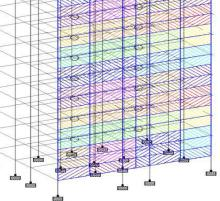


Fig.8. wind load in z- direction

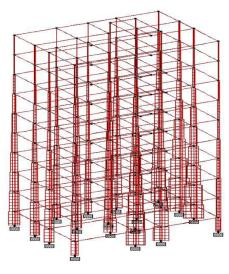


Fig.9. shear force on building

T

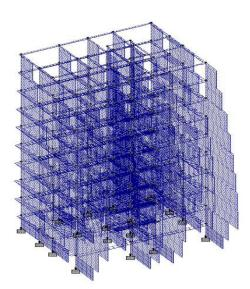


Fig.10. moment on building



|e-ISSN: 2319-8753, p-ISSN: 2347-6710| www.ijirset.com | Impact Factor: 8.423| A Monthly Peer Reviewed & Refereed Journal |

|| Volume 13, Issue 5, May 2024 ||

DOI:10.15680/IJIRSET.2024.1305303

#### **III.RESULTS AND DISCUSSIONS**

Response spectrum analysis is performed with linear elastic response spectrum using the peak modal response calculated by dynamic analysis of the mathematical model. Only models that contribute significantly to the intervention should be considered. The peak modal response of the adequate type must cover at least 90% of the building's membership group in each of the building's two orthogonal principal horizontal directions. Peak member forces, displacements, story oil, story truncation and reaction for any type of reaction should be determined by the SRSS (Sum of Square Roots) law or CQC (Complete Quadratic Combination).

IS 1893 (Part 1): 2016 mbination Method CQC Save	Ignore mode(s) with mass participation (IGN)		Use Torsion Dynamic Eccentricity (DEC) Accidental Eccentricity (ECC) 0
	Spectrum Type	Direction	Signed Response Spectrum Results Options
pectrum Table	Acceleration	× 0.024	O Unsigned
	<ul> <li>Displacement</li> </ul>		Opominant Mode No: 1 Signed
	Interpolation Type		Individual Modal Response Load Case Generation Options
	CLinear	□¥ 0	Generate load case(s) for first
Subsoil Class: Medium Soil ~	OLogarithmic		1 mode(s) starting with Load Case no.: 0
Period         Acc (m/sec²)           0         9.80667           0.06         18.6327	Damping Type Damping 0.05 CDAMP MDAMP	□z 0	Others Scale: 4.5574 Missing Mass 0 ZPA
ph			
00 0.59 1.19	1.78 2	38 2.97	3.56 4.16 4.75 5.35 5



ode : IS 1893 (Part 1): 2016 mbination Method CQC Save	Ignore mode(s) with	h mass participation (IGN)	Use Torsion Dynamic Eccentricity (DEC) Accidental Eccentricity (ECC) 0
	Spectrum Type	Direction	Signed Response Spectrum Results Options
pectrum Table	O Acceleration	□x 0	O Unsigned
	Displacement		O Dominant Mode No: 1 O Signed
	Interpolation Type	□ <b>Y</b> 0	Individual Modal Response Load Case Generation Options
Subsoil Class: Medium So	Dil Clogarithmic		1 mode(s) starting with Load Case no.: 0
Period Acc (m/se	C <sup>2</sup> ) Damping 0.05	Z 0.024	Others Scale: 3.98
1 0 9.80667 2 0.06 18.6327			✓ Missing Mass 0 ◯ ZPA
aph			
0.00 0.59 1.	19 1.78 2.	38 2.97	3.56 4.16 4.75 5.35 5.94

Fig.12. Response spectrum in z axis

よう IJIRSET

|e-ISSN: 2319-8753, p-ISSN: 2347-6710| www.ijirset.com | Impact Factor: 8.423| A Monthly Peer Reviewed & Refereed Journal |

|| Volume 13, Issue 5, May 2024 ||

DOI:10.15680/IJIRSET.2024.1305303

#### BASE SHEAR AND TIME PERIOD:

Base shear force is the total lateral force applied to the foundation of a structure due to earthquake ground motion. Seismic analysis method such as equal lateral force (ELF) method or area spectrum analysis method.

Time period, also known as natural time or critical time, is the measure of the time it takes for a sample to complete a complete cycle of vibration when subjected to lateral forces. Inverse proportion. It was created because it affects the dynamic response of structures to seismic ground movements.

TOTAL	SRSS	SHEAR	922.45	0.00	0.00
TOTAL	10PCT	SHEAR	922.45	0.00	0.00
TOTAL	ABS	SHEAR	2056.43	0.00	0.00
TOTAL	CSM	SHEAR	922.45	0.00	0.00
TOTAL	CQC	SHEAR	1036.21	0.00	0.00

* UNITS - KN METE
* TIME PERIOD FOR X 1893 LOADING = 0.68667 SEC
* SA/G PER 1893= 1.981, LOAD FACTOR= 1.000
* FACTOR V PER 1893= 0.0475 X 21799.77
* VB Min based on Clause 7.2.2 = 348.80
******

Total complete quadratic combination

#### Time period in x direction

Level in M	Peak storey shear in x direction
30.48	23.78
27.43	188.6
24.38	387.44
21.34	528.3
18.29	616.7
15.24	667.36
12.19	742.66
9.14	823.29
6.1	901.35
3.05	950.64
0	957.87
-2.13	957.87



Fig.13. peak storey in x direction

よう IJIRSET

|e-ISSN: 2319-8753, p-ISSN: 2347-6710| <u>www.ijirset.com</u> | Impact Factor: 8.423| A Monthly Peer Reviewed & Refereed Journal |

#### || Volume 13, Issue 5, May 2024 ||

#### | DOI:10.15680/IJIRSET.2024.1305303 |

Level in	Peak storey shear in z direction
Μ	
30.48	18.81
27.43	159.7
24.38	329.02
21.34	448.05
18.29	521.23
15.24	571
12.19	625.34
9.14	694.23
6.1	761.78
3.05	804.64
0	810.83
-2.13	810.83



Fig.14. peak storey in z direction

#### **IV. CONCLUSION**

The multi-story buildings I inspected were found to be safe and did not require re-evaluation. This indicates that the structure is solid and can withstand seismic forces without requiring additional support or modifications. If the building needs to be renovated in the future, the following measures will be taken:

- Adding New Shear Walls: To increase the lateral stiffness and strength of the building.
- Steel Bracing: To enhance the building's ductility and energy dissipation capacity.
- Wall Thickening: To improve the load-bearing capacity of existing walls.
- Base Isolation Technique: To reduce seismic forces transmitted to the building.
- Mass Reduction Technique: To decrease the seismic demand on the structure.
- Jacketing Method: To increase the strength and ductility of columns and beams.
- Fiber Reinforced Polymer (FRP): To enhance the strength and deformation capacity of structural elements.



|e-ISSN: 2319-8753, p-ISSN: 2347-6710| <u>www.ijirset.com</u> | Impact Factor: 8.423| A Monthly Peer Reviewed & Refereed Journal |

|| Volume 13, Issue 5, May 2024 ||

#### | DOI:10.15680/IJIRSET.2024.1305303 |

#### REFERENCES

- 1. Chopra, A. K. (2012). Dynamics of Structures: Theory and Applications to Earthquake Engineering. Pearson Education India.
- 2. FEMA P-807. (2010). Seismic Evaluation and Retrofit of Multi-Unit Wood-Frame Buildings with Weak First Stories.
- 3. Priestley, M. J. N., Seible, F., & Calvi, G. M. (1996). Seismic Design and Retrofit of Bridges. John Wiley & Sons.
- 4. ASCE 41-17. (2017). Seismic Evaluation and Retrofit of Existing Buildings. American Society of Civil Engineers.
- 5. Park, R., & Paulay, T. (1975). Reinforced Concrete Structures. John Wiley & Sons.
- 6. FEMA P-58. (2012). Seismic Performance Assessment of Buildings. Federal Emergency Management Agency.
- 7. Fintel, M., & Moehle, J. (2012). Seismic Retrofitting Manual for Highway Structures. McGraw-Hill Professional.
- 8. ACI 318-19. (2019). Building Code Requirements for Structural Concrete. American Concrete Institute.
- 9. ATC-40. (1996). Seismic Evaluation and Retrofit of Concrete Buildings. Applied Technology Council.
- 10. SEAOC Blue Book. (2009). Recommended Lateral Force Requirements and Commentary. Structural Engineers Association of California.

INTERNATIONAL Standard Serial Number India







## INTERNATIONAL JOURNAL OF INNOVATIVE RESEARCH

IN SCIENCE | ENGINEERING | TECHNOLOGY





www.ijirset.com